
apure.





MINUS THREE Minimal Semi-Recessed

Quick Facts

- Class 2 Fixture, Remote Powered up to 45m (150ft) max
- Reflector size 60mm (2 3/8")
- 23.6mm (15/16") recess depth required
- 12W Cree LED
- Up to 1000lm from source (IES files available upon request)
- Available in Soft White (3000K)
- Color Rendering Index ≥90
- 2-step SDCM ellipse for accurate color consistency between fixtures
- Full dimming range via remote power supply
- · Suitable for installation in drywall, wood, and stone ceilings
- · Suitable for dry and damp locations
- Type IC Rated, Plenum Rated, Airtight Rated
- Patented Product
- · Engineered and made in Germany





Designed to flawlessly illuminate walls and works of art, without carving any light scallops into the architectural structure, the MINUS THREE embraces a spoon-reflector that sits invisibly in a semi-recessed square. Curated for discreet, yet impressive projection, the shape of the miniature Louver follows any given architectural line and becomes an integral part of the overall design aesthetic.

Construction

- Extruded aluminum fixture body, featuring Apure's signature louver designed by Studio F·A·Porsche
- 50,000 hours LED lifetime
- Approximate fixture weight: 720g (1.58lbs)
- Operating Temperature: 10°C to 50°C

Fixture Size

- Reflector Size 60mm x 50mm (2 3/8" x 2")
- Recess Depth: 23.6mm (15/16")
- Heat Sink: 120mm x 120mm (4 3/4" x 4 3/4")

Light Output

- · High performance Cree LED, available in various color temperatures
- 1000lm source light output
- 45° beam angle with longitudinal glare control (optimized cut-off)
- · 2-step SDCM ellipse
- Color rendering index (CRI) min. 90
- Integral microprocessor controlled thermal protection

Electrical Specifications

24V DC Input (Class 2, 12W Power Consumption)

- 96W 24V DC Power Supply Required (powers up to 4 fixtures)
- Magnetic Low Voltage (MLV) Dimming (or) 3-Wire Lutron Hi-Lume dimming protocols
- Recommended wire, min. 16 AWG plenum rated (CMP, when required) up to 150ft from remote transformer

12V DC Input (Class 2, 12W Power Consumption)

- Remote 1000mA Constant Current Driver Required
- 0-10V 0.1% Dimming (or) 1-10V/Push/DALI (or) Phase Dimming drivers available
- Recommended wire, min. 16 AWG plenum rated (CMP, when required) up to 82ft from remote transformer

Installation Types

- Drywall installation for new construction and retrofit installations possible with the Universal Drywall Bracket, available for various drywall thicknesses.
- · Custom installations for wood, metal and stone ceilings. Requires shop drawings available per request by Apure.
- The Minus series is not suitable for installation within steam rooms or saunas!

- UL Listed, CE Conform, Type IC Rated, Plenum Rated, Airtight Rated
- · Suitable for dry locations

Resources / Installation Videos

Scan QR Code or visit at apurelighting.com/resources/









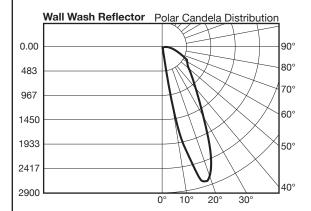
Resources

ORDERING INFORMATION					
SERIES	MODEL	TYPE	ORIENTATION		
AM - Minus Series	3 - Minus Three	☐ 1 - LED	☐ F - Fixed		
TEMPERATURE (CCT)	COLOR RENDERING INDEX				
☐ 30 - Soft White (3000K)	_ 90 - ≥ 90				
LENS COVER	DIMMING PROTOCOL				
BA - Black	A - Magnetic Low Voltage (MLV) (24V)*				
WH - White	L - Lutron 3-Wire Hi-Lum	` ,			
remote power supply required	☐ EU - 0-10V / DALI / Phas	e Dim (12V)			

ORDERING EXAMPLE

apure.

LED Photometrics



Drywall Accessories Universal Drywall Bracket Universal Drywall Bracket Universal Drywall Bracket - (US Standard)	Part Number AM3BRKU10 AM3BRKU12 AM3BRKU15	Thickness 10mm 12.5mm 15mm	Requirement Drywall Installations Drywall Installations Drywall Installations
Remote Power Supply for MLV Variant - [A]	Part Number	Input Voltage	Listings
Magnitude Power Supply (96W 24VDC)	AA3096M	120Vac	ETL
Lumiron Power Supply (96W 24VDC)	AA3100L	120Vac	ETL
Remote Power Supply for Lutron Variant - [L] Lutron 3-wire Hi-Lume Premier Eco Driver Lutron 3-wire HomeWorks Digital Control	Part Number	Input Voltage	Listings
	L3D0-96W24V-U	120-277V	UL
	LHD0-96W24V-U	120-277V	UL
Remote Power Supply for EU Variant - [EU] Magnitude AFLEX Power Supply (1000mA 60W)* Magnitude AFLEX JBZN Series (1000mA 60W)** Apure Phase Dimmable (1000mA 29W) Apure Phase Dimmable (1000mA 30-65W) Apure DALI, Push, 1-10V (1000mA 30-65W)*	Part Number AA3010M AA3010MJBXX AA32202DEU AA32205DEU AA3DALIDEU	Input Voltage 120-277Vac 120-277Vac 220-240Vac 220-240Vac 110-240Vac	Listings UL Listed UL Listed CE CE CE

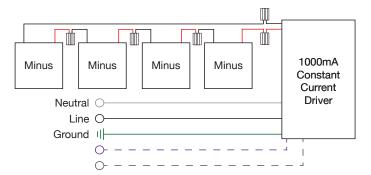
Custom Installation Types

- The universal bracket (AM3BRKUXX) is intended only for drywall installations.
- System ceilings, stone, wood and metal ceiling integrations are accomplished through custom fabrication by others. Please note, not all materials are suitable for installation. However, Apure will make every effort to accommodate custom integrations. Please contact your authorized Minus reseller for more information regarding custom ceiling integrations.
- Fixtures must have a minimum clearance of 12 inches (30cm) below or horizontally from the light source at all times!
- Observe and follow all local and national installation codes for all installation types.
- Test and make sure that all fixtures are working properly before any mudding, painting or finishing occurs!
- Read and adhere to all instructions supplied with each power supply and fixture.
- Follow all instructions supplied by power supply / driver manufacturer!

^{*}Driver enclosure required where applicable.

^{**}Refer to reseller for more information.

Wiring Diagram for Constant Current Minus products - [EU]



Fixture Leads Red (+) Black (-)

Red (+) Black (-)

Warning: failure to wire correctly may cause fixture to fail.

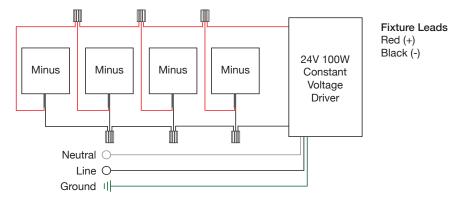
Additional Considerations

The above wiring diagram applies only to Constant Current Minus products with product ordering codes ending with "EU". The diagram above shows the typical wiring schematic, however the total number of fixtures per driver is driver specific.

Magnitude AFLEX Power Supply (1000mA 60W) 1-4 Minus 16AWG - 82ft (25m) Apure Phase Dimmable (1000mA 29W) 16AWG - 82ft (25m) 1-2 Minus Apure Phase Dimmable (1000mA 30-65W) 3-5 Minus 16AWG - 82ft (25m) Apure DALI, Push, 1-10V (1000mA 30-65W) 1-4 Minus 16AWG - 82ft (25m)

WARNING: The power supply must operate within the range of minimum to maximum fixtures. Operation with less or more fixtures from the specified amount will result in damage to the power supply and/or lighting fixture. Incorrectly wiring the Constant Current lighting fixture may cause luminaire to fail.

Wiring Diagram for 24V Minus Products - [A] MLV or [L] Lutron



Additional Considerations

The above wiring diagram applies only to 24V Minus products with product ordering codes ending with "A" or "L". The diagram above shows the typical wiring schematic, however the total number of fixtures per driver is driver specific.

Magnitude Constant Voltage Driver (96W 24VDC) 1-4 Minus ≤16AWG - 150ft (45m) Lutron Hi-Lume Constant Voltage Driver (96W 24VDC) 1-4 Minus ≤16AWG - 150ft (45m) Lutron HomeWorks Constant Voltage Driver (96W 24VDC) 1-4 Minus ≤16AWG - 150ft (45m)

WARNING: The power supply must operate within the range of minimum to maximum fixtures. Operation with less or more fixtures from the specified amount will result in damage to the power supply and/or lighting fixture.